

P83.30-0806-09

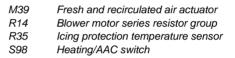
Location of components in passenger compartment

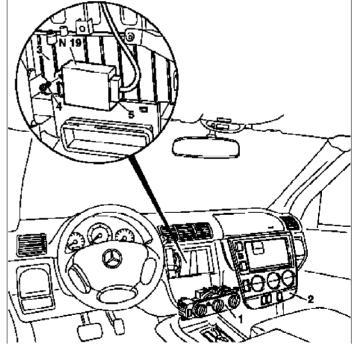
1 Temperature selector wheel B10/4 In-car temperature sensor with aspirator blower M16/8 Blending air flap actuator motor

Location of components in passenger compartment

- 1 Heater / AAC switch
- 2 Cover
- 3 AC housing
- 4 Screw
- 5 Plug connection

N19 AAC control unit





P83.30-0752-12

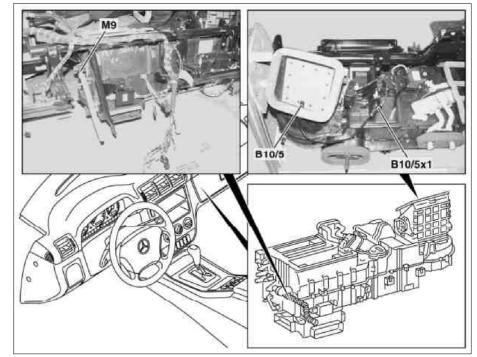
Location of components in passenger compartment as of 12/99

M9 In-car temperature sensor

aspirator blower

B10/5 Outside temperature sensor B10/5x1 Outside temperature sensor

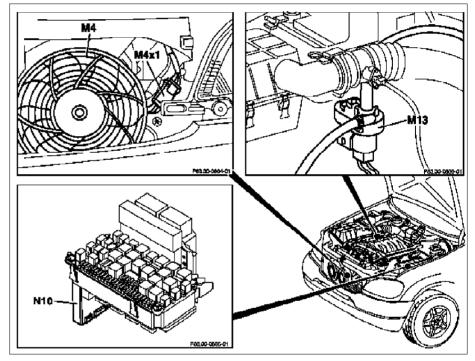
connector



P83.30-3353-06

Location of components in engine compartment

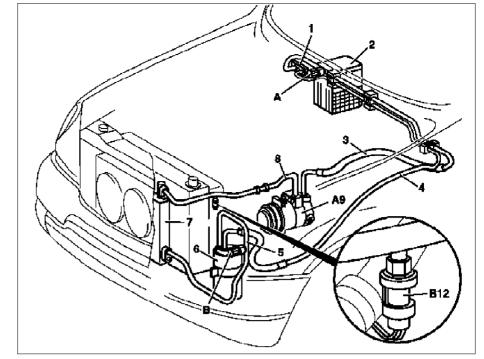
M4 Additional fan
 M4x1 Additional fan connector
 M13 Hot-water recirculation pump
 N10 All-activity module



P83.30-0803-06

Location of components, refrigeration technology part up to 11/99

- 1 Expansion valve
- 2 Evaporator
- 3 Suction pipe
- 4 Pressure line
- 5 Pressure line
- 6 Fluid reservoir
- 7 Capacitor
- 8 Pressure line
- A Manifold air pressure connection
- B High pressure connection
- A9 AC compressor
- B12 Refrigerant pressure sensor



P83.30-0784-06

Location of components, refrigeration technology part up to 12/99

1	Expansion valve
2	Evaporator
3	Suction pipe
4	Pressure line
5	Pressure line
6	Fluid reservoir
7	Capacitor
8	Pressure line

A Manifold air pressure connection

B High pressure connection

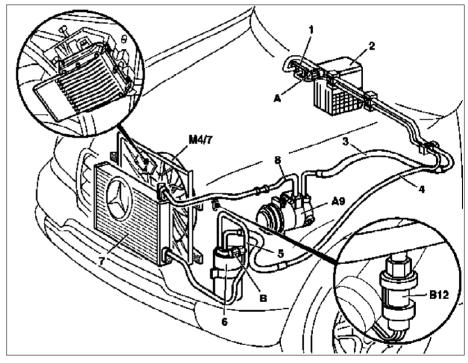
A9 AC compressor

B12 Refrigerant pressure sensor
M4/7 Electric suction fan engine and AC

with integrated control

N76 Engine and air conditioning

electric suction fan control unit



P83.30-3356-06