
AP40.10-P-4054R		TIREFIT puncture sealing compound - check expiry date	11.6.01		
MODEL	163, 168, 170				
MODEL	171, 203, 209, 230, 240, 414 except CODE (669) Spare tire on steel rim				
MODEL	209, 211.004 /006 /016 /023 /026 /028 /042 /043 /061 /065 /070 /080 /082 /083 /206 /216 /223 /226 /242 /243 /26 /265 /270 /280 /282 /283 /606 /616				
	except CODE (	(679) Spare tire in structural wheel design			
	except CODE (	(690) Compact spare tire as emergency wheel			
MODEL	211.076/ 276				

Model 170, 171, 203, 209, 230 Shown on model 230

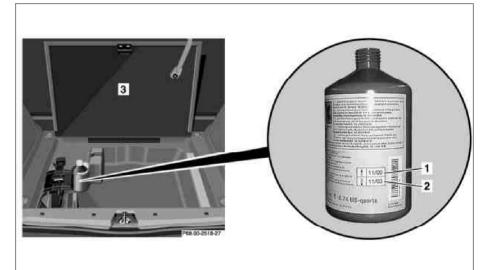
- 1 Date of manufacture
- 2 Expiration date
- 3 Trunk floor paneling



P40.10-2522-06

## Model 168

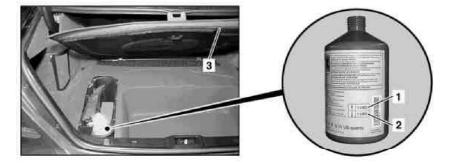
- 1 Date of manufacture
- 2 Expiration date
- 3 Trunk floor paneling



P40.10-2530-05

## MODEL 211.0

- 1 Date of manufacture
- 2 Expiration date
- 3 Trunk floor paneling



P40.10-2643-04

## MODEL 211.2

Model 240

1 2


3

- 1 Date of manufacture
- Expiration date 2
- 5 Load compartment floor

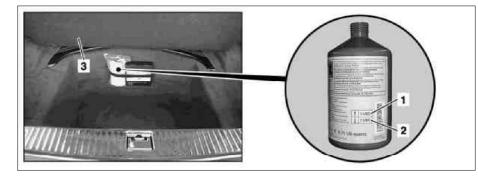
Date of manufacture

Trunk floor paneling

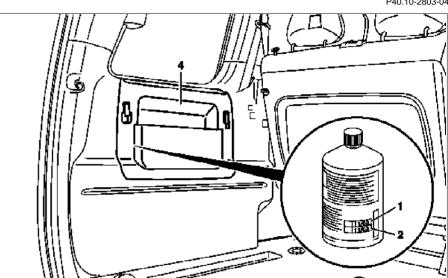
Expiration date







P40.10-2803-04

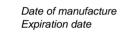


N42.10-2129-05

XX	Remove/Install		
1.1	Open luggage compartment lid	Model 170, 171, 203, 209, 211.0, 230, 240	
1.2	Open tailgate	Model 163, 168, 211.2, 414 i Model 211.6: The place where the TIREFIT tire repair kit is kept can vary depending on the vehicle body, see body manufacturer's operating manual.	
2.1	Lift trunk floor paneling (3), remove if necessary.	Model 168, 170, 171, 203, 209, 211.0, 230, , 240	
2.2	Lift load compartment floor (5)	Model 211.2	
2.3	Open left side paneling (4) in luggage compartment	Model 163, 414	
4	Check		
3	Check expiration date (2) on the bottle.	<ul> <li>TIREFIT tire sealant has a shelf life of 3 or 4 years depending on the version, measured from the indicated date of manufacture (1). The tire sealant must be replaced after this date.</li> <li>Dispose of used or old TIREFIT in a container for paintshop waste (see Workshop Equipment Manual, Volume 2, Chapter U, Group 00 (22), Subject 2.3). Fire hazard! No fire, naked flames or smoking. Avoid formation of sparks. Do not inhale vapors.</li> </ul>	
i	TIREFIT tire sealant		AH40.10-P-0001-01A
4	Install in the reverse order		

## Model 163, 414 Shown on model 414

- 1
- 2



4 . Left side paneling